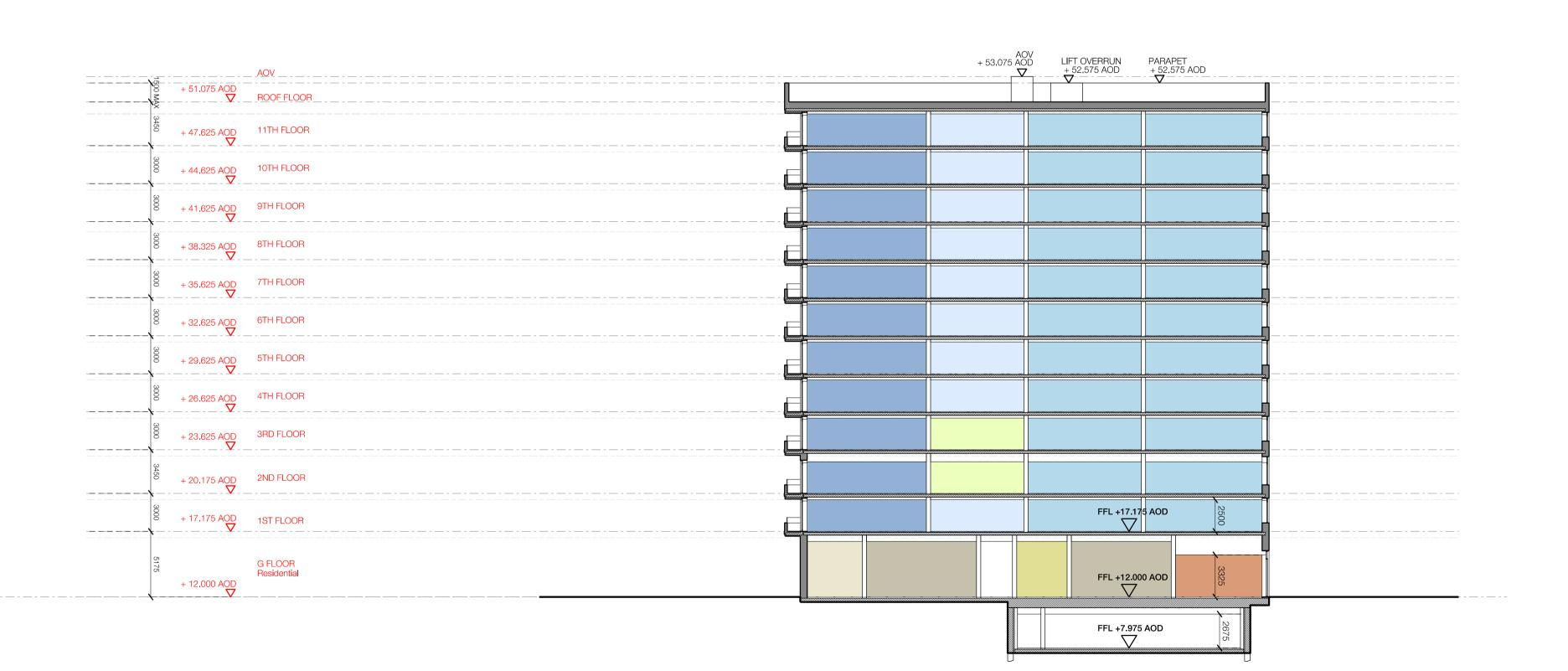


01 Section E-E



O2 Section F-F

+ 0.000 AOD

Drawing Notes

Rainwater drainage

Building roofs and residential balconies will be positively drained with external rainwater downpipes discreetly located where possible in semi-inset or fully inset balcony recesses.

Drainage details will be developed in the next stage of design and submitted for approval by discharge of Condition

Patel Taylor

General Notes

are to be reported.

Key Plan

Colour Key

Residential

Social Rent

Non-Residential

Issue Record

PL1 For planning approval

Building C Section E-E F-F

Project Cambridge Road

For Planning Approval

Patel Taylor 48 Rawstorne Street London EC1V 7ND

T +44 (0)20 7278 2323 www.pateltaylor.co.uk

Drawing Number Revisio 503-PTA-CZ-ZZ-DR-A-1916 PL1

Shared Equity

DO NOT SCALE. All dimensions must be checked on site, errors

All illustrated material is subject to copyright. Unless otherwise agreed in writing, all rights to use this document are subject to payment of all Architect's charges. This document may only be used for the express purpose and project for which it has been

created and delivered, as notified in writing by the Architect. This

document may not be otherwise used or copied. Any unauthorised use of this document is at the user's sole risk and without limiting the Architect's rights the user releases and indemnifies the Architect from and against all loss so arising.


Contractors must ensure that cross referenced drawings and specifications noted on these drawings are checked on a regular basis to ensure that the latest revisions are used.

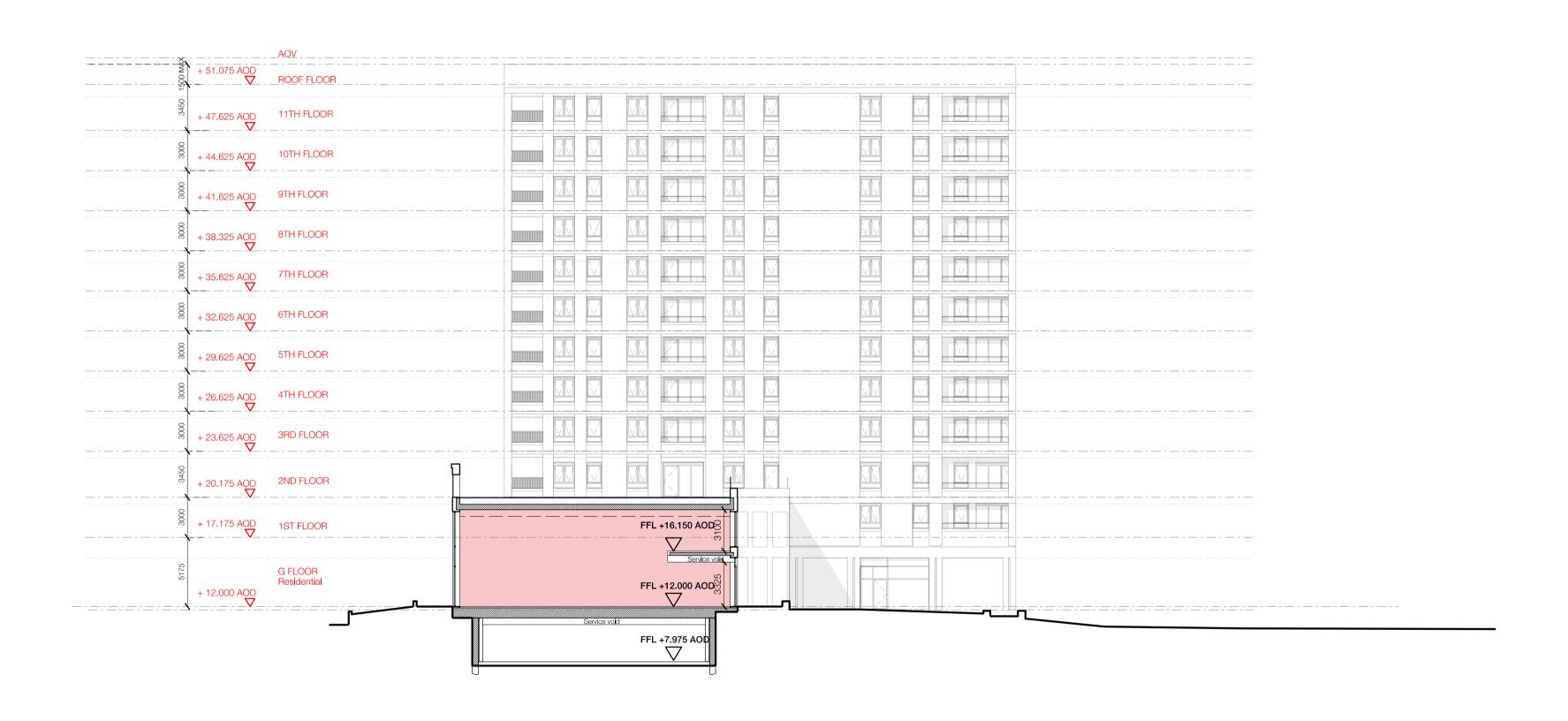
Ancillary

Workspace

By Chk Date

CW NE 13.11.2020





Section I-I 1:250

+ 0.000 AOD

Drawing Notes Rainwater drainage

Building roofs and residential balconies will be positively drained with external rainwater downpipes discreetly located where possible in semi-inset or fully inset balcony recesses. Drainage details will be developed in the next stage of design and submitted for approval by discharge of Condition

General Notes

DO NOT SCALE. All dimensions must be checked on site, errors are to be reported.

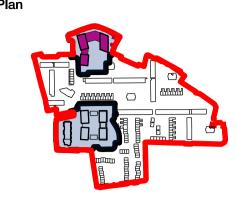
All illustrated material is subject to copyright. Unless otherwise agreed in writing, all rights to use this document are subject to payment of all Architect's charges. This document may only be used for the express purpose and project for which it has been created and delivered, as notified in writing by the Architect. This document may not be otherwise used or copied. Any unauthorised use of this document is at the user's sole risk and without limiting the Architect's rights the user releases and indemnifies the Architect from and against all loss so arising.

Contractors must ensure that cross referenced drawings and specifications noted on these drawings are checked on a regular basis to ensure that the latest revisions are used.

Key Plan

Colour Key

Residential



Key Plan $\stackrel{\mathsf{N}}{\hookrightarrow}$

Social Rent		Private		Ancillary	
	1B2P		1B2P		Plant
	2B3P		2B3P		Substation
	2B4P		2B4P		Refuse
	3B4P		3B5P		Cycle Storage
Non-Residential					
	Community Centre		Retail		Workspace

By Chk Date Issue Record

PL1 For planning approval CW NE 13.11.2020

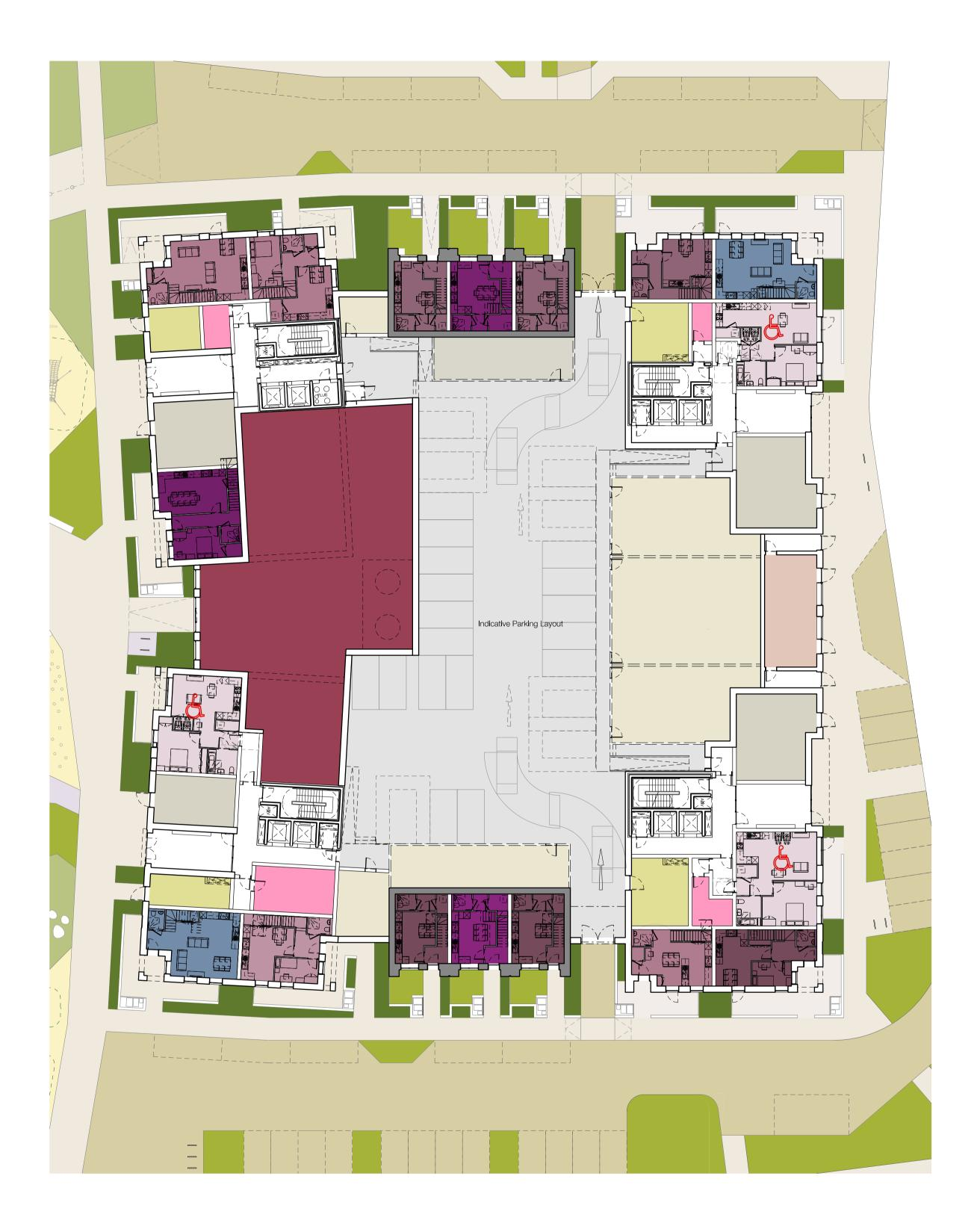
Building C Section I-I

Project Cambridge Road

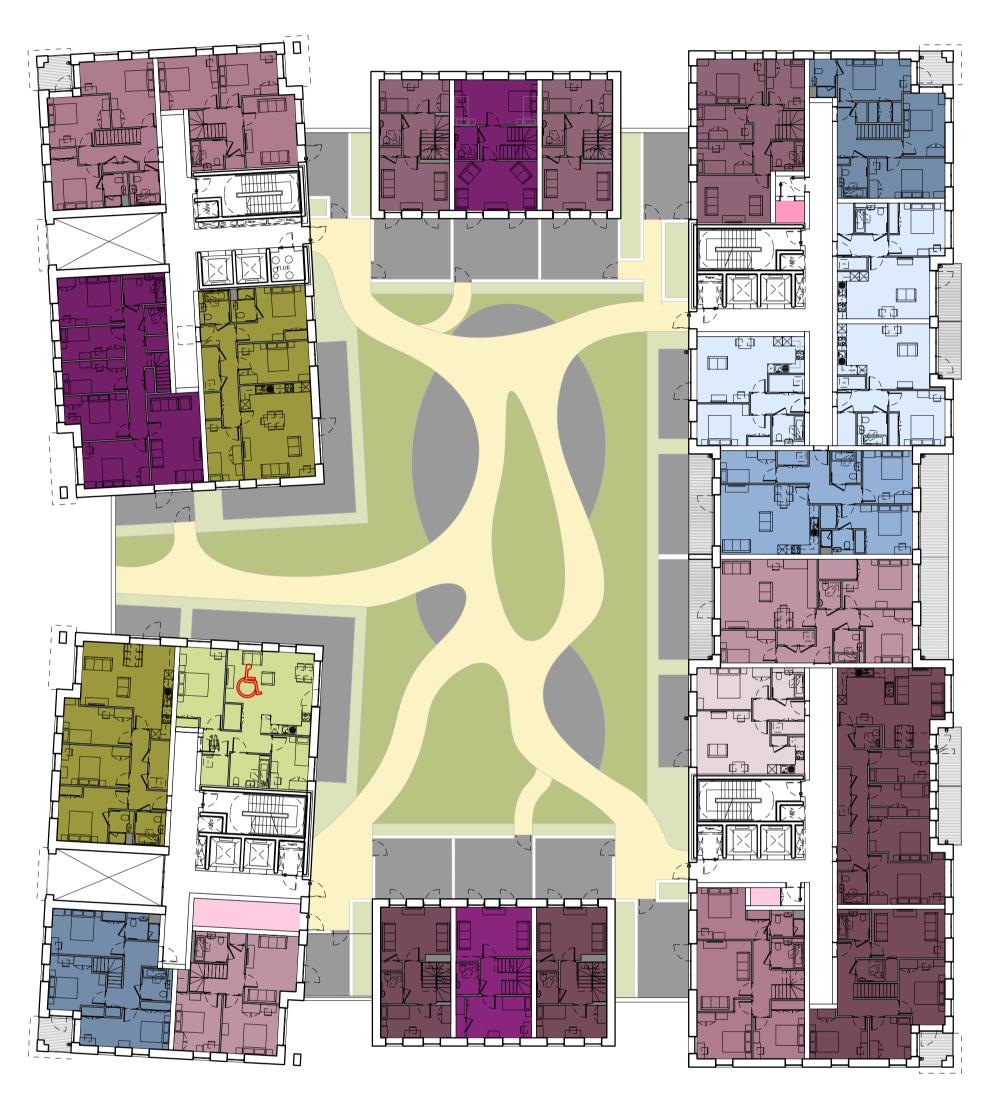
Scale 1:250 @ A1 1:500 @ A3

Status
For Planning Approval

Drawing Number Revisio 503-PTA-CZ-ZZ-DR-A-1918 PL1




Ground Floor Plan 1.250 @ A1



O2 First Floor Plan 1.250 @ A1

General Notes DO NOT SCALE. All dimensions must be checked on site, errors are to be reported. All illustrated material is subject to copyright. Unless otherwise agreed in writing, all rights to use this document are subject to payment of all Architect's charges. This document may only be used for the express purpose and project for which it has been created and delivered, as notified in writing by the Architect. This document may not be otherwise used or copied. Any unauthorised use of this document is at the user's sole risk and without limiting the Architect's rights the user releases and indemnifies the



Drawing Number
503-PTA-EZ-ZZ-DR-A-1355



Second Floor Plan 1.250 @ A1



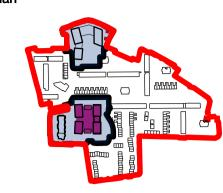
Third Floor Plan 1.250 @ A1

General Notes

DO NOT SCALE. All dimensions must be checked on site, errors are to be reported.

All illustrated material is subject to copyright. Unless otherwise agreed in writing, all rights to use this document are subject to payment of all Architect's charges. This document may only be used for the express purpose and project for which it has been created and delivered, as notified in writing by the Architect. This document may not be otherwise used or copied. Any unauthorised use of this document is at the user's sole risk and without limiting the Architect's rights the user releases and indemnifies the Architect from and against all loss so arising.

Contractors must ensure that cross referenced drawings and specifications noted on these drawings are checked on a regular basis to ensure that the latest revisions are used.



Site Boundary Title boundary Planning boundary

Detailed application boundary

Colour Code Social Rent

Scale 1:250 @ A1

By Chk Date

PL2 Tenure distribution amendments CW RM 11.10.2021
PL1 For Planning Approval CW NE 13.11.2020

Issue Record

Building E General Arrangement Second & Third Floor Plan

Cambridge Road

1:500 @ A3 1:250 @ A1

Status Revision S4 - For Planning Approval PL2

Drawing Number 503-PTA-EZ-ZZ-DR-A-1356



Fourth Floor Plan 1.250 @ A1

Fifth Floor Plan 1.250 @ A1

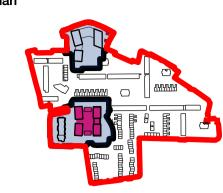
#

General Notes

DO NOT SCALE. All dimensions must be checked on site, errors are to be reported.

All illustrated material is subject to copyright. Unless otherwise agreed in writing, all rights to use this document are subject to payment of all Architect's charges. This document may only be used for the express purpose and project for which it has been created and delivered, as notified in writing by the Architect. This document may not be otherwise used or copied. Any unauthorised use of this document is at the user's sole risk and without limiting the Architect's rights the user releases and indemnifies the Architect from and against all loss so arising.

Contractors must ensure that cross referenced drawings and specifications noted on these drawings are checked on a regular basis to ensure that the latest revisions are used.



Site Boundary Title boundary Planning boundary

Detailed application boundary

Colour Code Social Rent

Scale 1:250 @ A1

By Chk Date

PL2 Tenure distribution amendments CW RM 11.10.2021
PL1 For Planning Approval CW NE 13.11.2020

Issue Record

Building E General Arrangement Fourth & Fifth Floor Plan

Project Cambridge Road

1:500 @ A3 1:250 @ A1

Status Revision S4 - For Planning Approval PL2

Drawing Number 503-PTA-EZ-ZZ-DR-A-1357



Sixth Floor Plan 1.250 @ A1




Seventh Floor Plan 1.250 @ A1

General Notes

DO NOT SCALE. All dimensions must be checked on site, errors are to be reported.


All illustrated material is subject to copyright. Unless otherwise agreed in writing, all rights to use this document are subject to payment of all Architect's charges. This document may only be used for the express purpose and project for which it has been created and delivered, as notified in writing by the Architect. This document may not be otherwise used or copied. Any unauthorised use of this document is at the user's sole risk and without limiting the Architect's rights the user releases and indemnifies the Architect from and against all loss so arising.

Contractors must ensure that cross referenced drawings and specifications noted on these drawings are checked on a regular basis to ensure that the latest revisions are used.



Site Boundary Title boundary Planning boundary

Detailed application boundary Colour Code



Scale 1:250 @ A1

By Chk Date

PL2 Tenure distribution amendments CW RM 11.10.2021
PL1 For Planning Approval CW NE 13.11.2020

Building E General Arrangement Sixth & Seventh Floor Plan

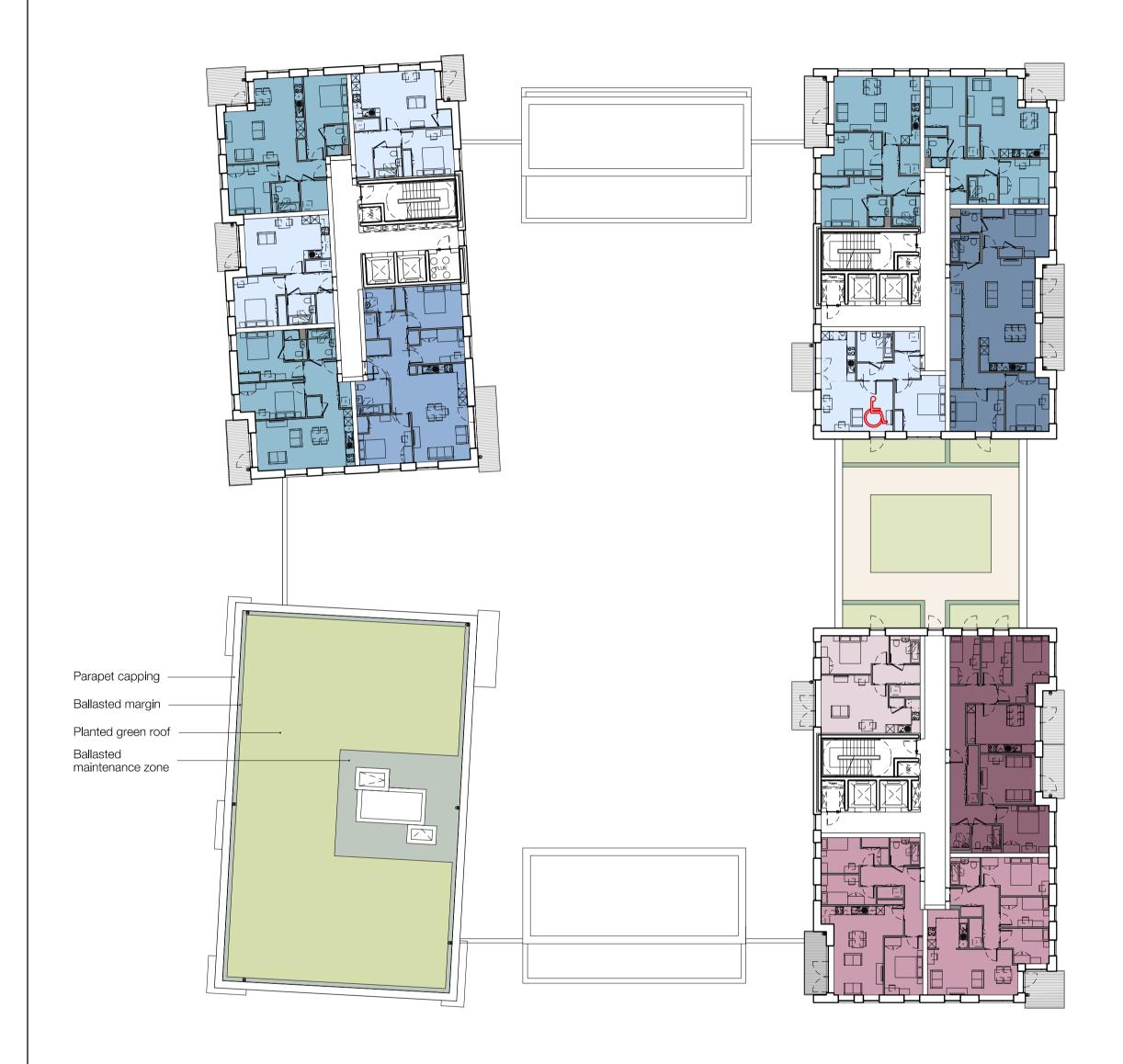
Project Cambridge Road

Issue Record

1:500 @ A3 1:250 @ A1

Status Revision S4 - For Planning Approval PL2

Drawing Number 503-PTA-EZ-ZZ-DR-A-1358



Eighth Floor Plan 1.250 @ A1




Ninth Floor Plan 1.250 @ A1

General Notes

DO NOT SCALE. All dimensions must be checked on site, errors are to be reported.

All illustrated material is subject to copyright. Unless otherwise agreed in writing, all rights to use this document are subject to payment of all Architect's charges. This document may only be used for the express purpose and project for which it has been created and delivered, as notified in writing by the Architect. This document may not be otherwise used or copied. Any unauthorised use of this document is at the user's sole risk and without limiting the Architect's rights the user releases and indemnifies the Architect from and against all loss so arising.

Contractors must ensure that cross referenced drawings and specifications noted on these drawings are checked on a regular basis to ensure that the latest revisions are used.



Site Boundary Title boundary Planning boundary

Detailed application boundary

Colour Code

Social Rent

Scale 1:250 @ A1

By Chk Date

PL2 Tenure distribution amendments CW RM 11.10.2021
PL1 For Planning Approval CW NE 13.11.2020

Building E General Arrangement Eighth & Ninth Floor Plan

Project
Cambridge Road

Issue Record

Scale 1:250 @ A1 1:500 @ A3

Status Revision S4 - For Planning Approval PL2

Drawing Number 503-PTA-EZ-ZZ-DR-A-1359



Tenth Floor Plan 1.250 @ A1

Eleventh Floor Plan 1.250 @ A1

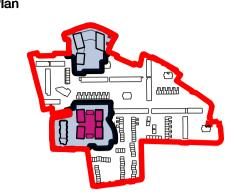


General Notes

DO NOT SCALE. All dimensions must be checked on site, errors are to be reported.

All illustrated material is subject to copyright. Unless otherwise agreed in writing, all rights to use this document are subject to payment of all Architect's charges. This document may only be used for the express purpose and project for which it has been created and delivered, as notified in writing by the Architect. This document may not be otherwise used or copied. Any unauthorised use of this document is at the user's sole risk and without limiting the Architect's rights the user releases and indemnifies the Architect from and against all loss so arising.

Contractors must ensure that cross referenced drawings and specifications noted on these drawings are checked on a regular basis to ensure that the latest revisions are used.



Site Boundary Title boundary Planning boundary

Detailed application boundary

Colour Code Social Rent

Scale 1:250 @ A1

By Chk Date

PL3 Tenure distribution amendments CW RM 11.10.2021
PL2 For Planning Approval NE RM 01.04.2021
PL1 For Planning Approval CW NE 13.11.2020

Building E General Arrangement Tenth & Eleventh Floor Plan

Project
Cambridge Road

Issue Record

1:500 @ A3 1:250 @ A1

Status Revision
S4 - For Planning Approval PL3

Drawing Number 503-PTA-EZ-ZZ-DR-A-1360

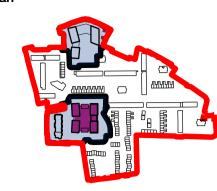


01 **Roof Plan** 1.250 @ A1 **General Notes**

DO NOT SCALE. All dimensions must be checked on site, errors are to be reported.

All illustrated material is subject to copyright. Unless otherwise agreed in writing, all rights to use this document are subject to payment of all Architect's charges. This document may only be used for the express purpose and project for which it has been created and delivered, as notified in writing by the Architect. This document may not be otherwise used or copied. Any unauthorised use of this document is at the user's sole risk and without limiting the Architect's rights the user releases and indemnifies the Architect from and against all loss so arising.

Contractors must ensure that cross referenced drawings and specifications noted on these drawings are checked on a regular basis to ensure that the latest revisions are used.



Site Boundary

Title boundary

Planning boundary

Detailed application boundary

Colour Code

Roof

Biodiverse Roof with Photovoltaic panels

Planted green roof

Scale 1:250 @ A1

By Chk Date Issue Record

PL2 For Planning Approval
PL1 For Planning Approval NE RM 01.04.2021 CW NE 13.11.2020

Building E General Arrangement Roof Plan

Project
Cambridge Road

Scale 1:250 @ A1

Status For Planning Approval

Drawing Number 503-PTA-EZ-ZZ-DR-A-1361 PL2

Patel Taylor
48 Rawstorne Street
London EC1V 7ND
T +44 (0)20 7278 2323
www.pateltaylor.co.uk

1:500 @ A3

Revision

